RESULT REPORT: FACULTY SURVEY OF THE STUDENT EVALUATION OF INSTRUCTOR/COURSE TOOL

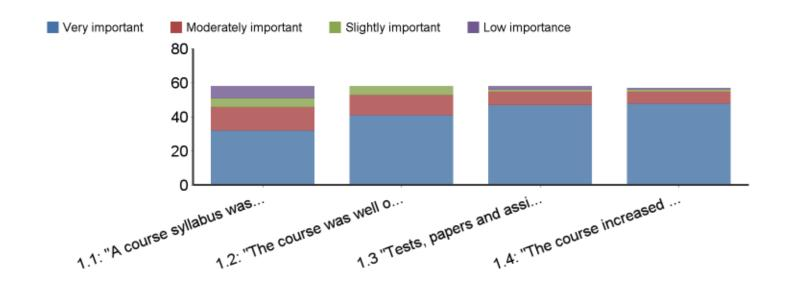
These survey results stem from a 2017-2018 AY study commissioned by the Faculty Committee on Assessment and Evaluation.

Submitted by
Dr. William
Donohue,
Assessment and
Evaluation
Committee Chair

Committee Members:
William Donohue
Anna Hull
Emmanuel Ihejirika
Nancy Ogechi Ihejirika
Patricia Joseph
Robert Langley
Tiffany Lee
Glynis Smith
Nancy Smith
Glynis Smith
Sophia Sotilleo
Frank Worts

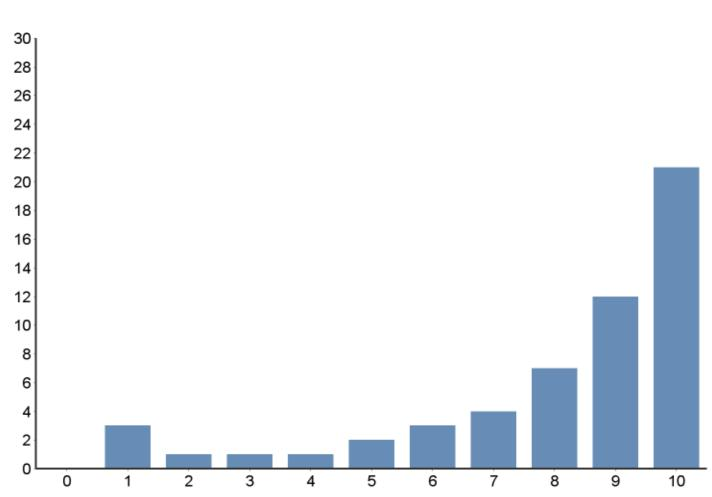
1 Rate the importance of each evaluation statement from Section 1: LU Course.

Below each statement is a text box to make a comment on the statement or suggest an alternative.



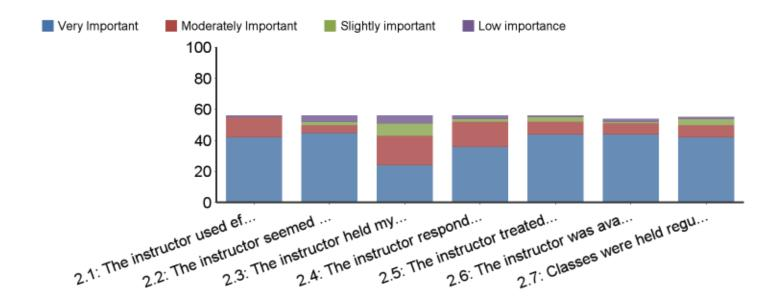
#	Question	Very important	Moderately important	Slightly important	Low importance	Response	Average Value
1	1.1: "A course syllabus was distributed the first week of class and was followed"?	32	14	5	7	58	2
2	1.2: "The course was well organized"?	41	12	5	-	58	1
3	1.3 "Tests, papers and assignments reflected course content"?	47	8	1	2	58	1
4	1.4: "The course increased my knowledge and understanding of the subject"?	48	7	1	1	57	1





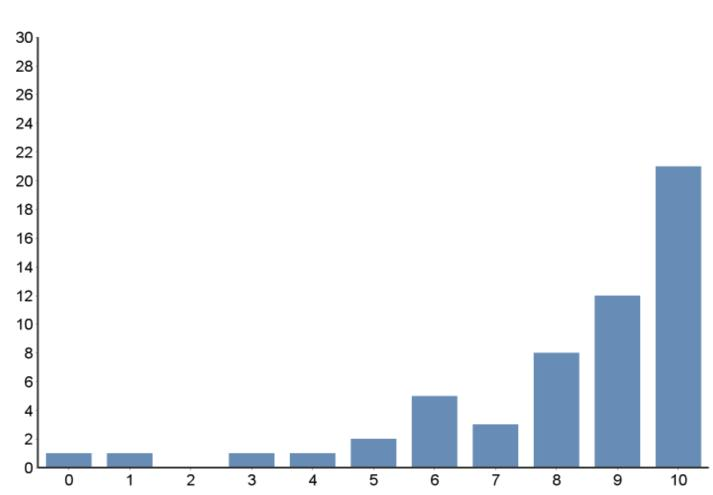
Detractors	Passive	Promoters	NPS®
11	11	33	40%

Rate the importance of each evaluation statement from Section 2: LU Instructor. Below each statement is a text box to make a comment on the statement or suggest an alternative.



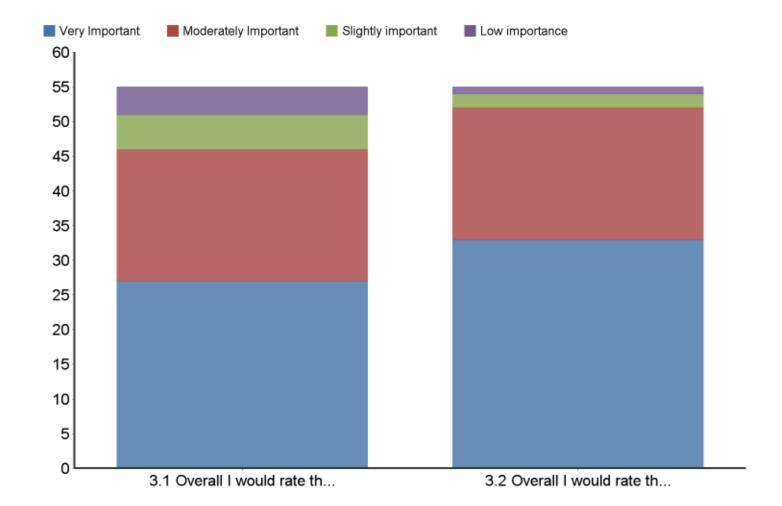
#	Question	Very Important	Moderately Important	Slightly important	Low importance	Response	Average Value
1	2.1: The instructor used effective examples to clarify ideas	42	13	-	1	56	1
2	2.2: The instructor seemed concerned about students' learning	45	5	2	4	56	1
3	2.3: The instructor held my interest and attention in class	24	19	8	5	56	2
4	2.4: The instructor responded positively to student's questions and comments	36	16	2	2	56	1
5	2.5: The instructor treated students with courtesy and respect	44	8	3	1	56	1
6	2.6: The instructor was available for assistance or discussion	44	7	1	2	54	1
7	2.7: Classes were held regularly and were begun on time	42	8	4	1	55	1





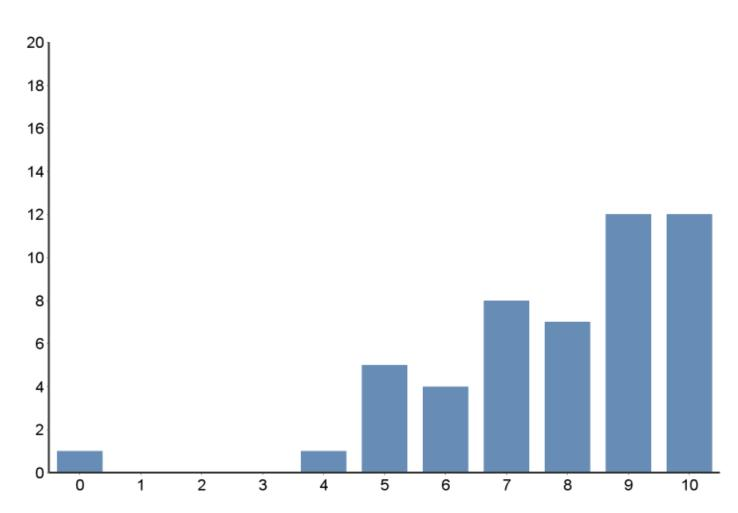
Detractors	Passive	Promoters	NPS®
11	11	33	40%

Rate the importance of each evaluation statement from Section 3: Overall Rating. Below each statement is a text box to make a comment on the statement or suggest an alternative.



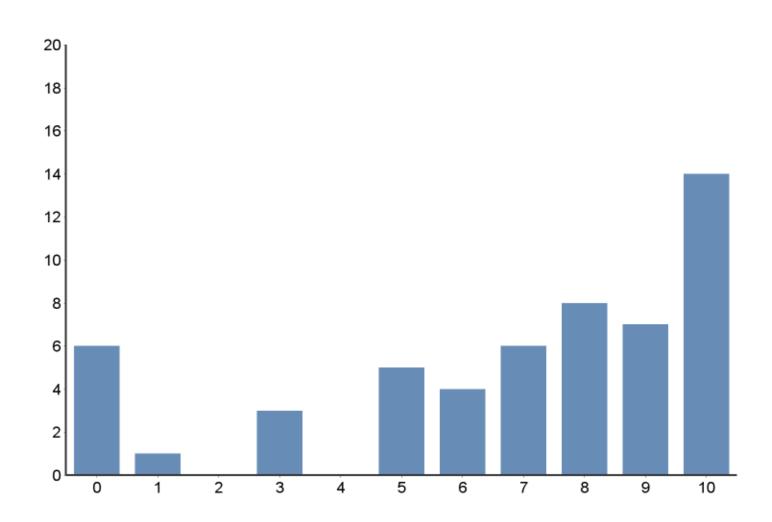
#	Question	Very Important	Moderately Important	Slightly important	Low importance	Response	Average Value
1	3.1 Overall I would rate this course as	27	19	5	4	55	2
2	3.2 Overall I would rate this instructor's teaching effectiveness as	33	19	2	1	55	1





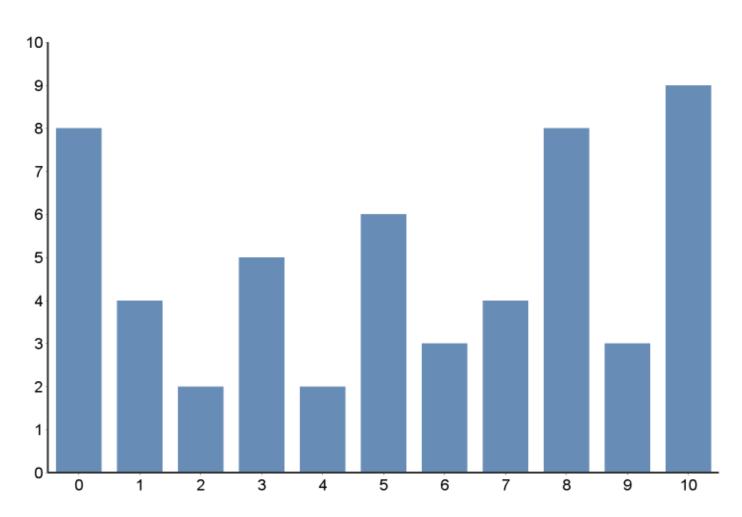
Detractors	Passive	Promoters	NPS®
11	15	24	26%

How important is evaluation statement 4.1: "My class level is" and the answers: "Freshman, Sophomore, Junior, Senior, Graduate Student, Other"



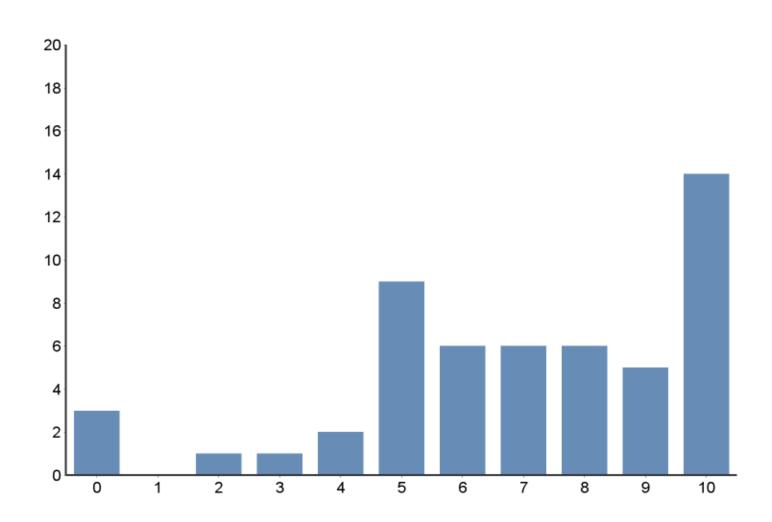
Detractors	Passive	Promoters	NPS®
19	14	21	4%

8 How important is evaluation statement 4.2: "I expect to earn a final grade of" and the answers: "A, B, C, D"?



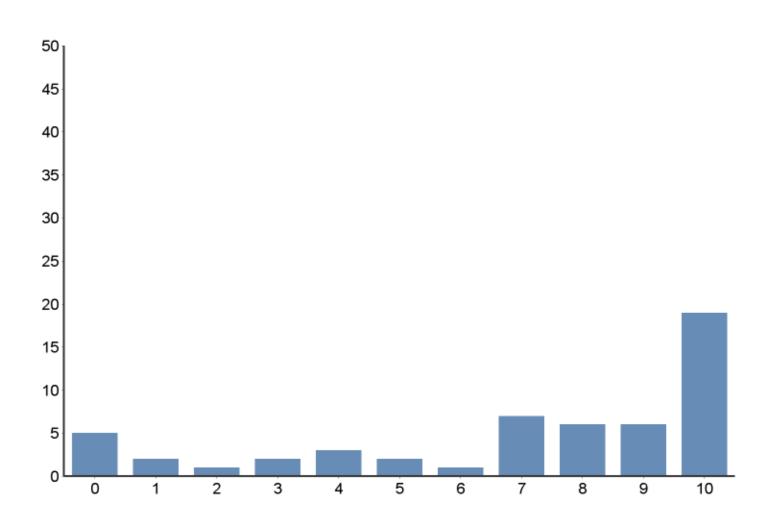
Detractors	Passive	Promoters	NPS®	
30	12	12	-33%	

How important is evaluation statement 4.3: "This class is a(n)" and the answers: "University Requirement, Requirement for my major, Elective, Graduate Course"?



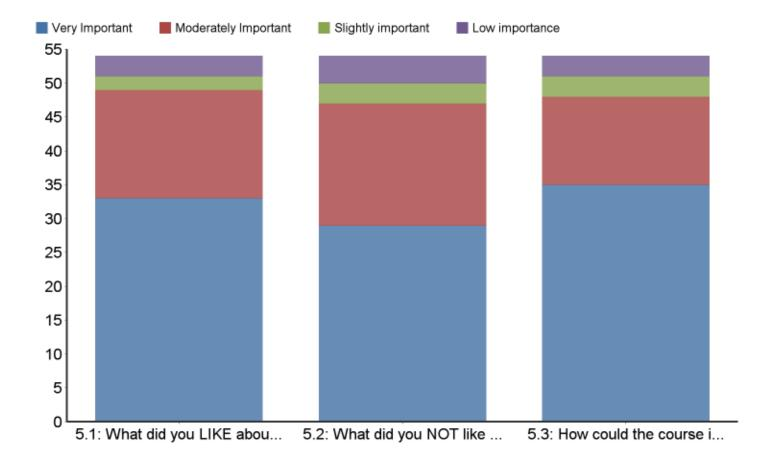
Detractors	Passive	Promoters	NPS®	
22	12	19	-6%	

How important is evaluation statement 4.4: "I was absent a total of ____ days in this class" and the answers: "0-3, 4-6, 7-9, 10+"?

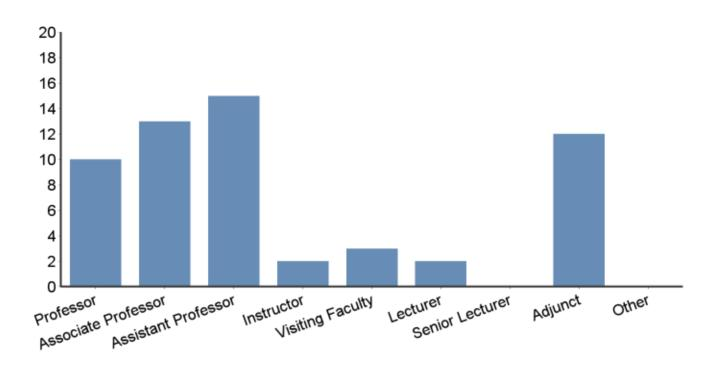


Detractors	Passive	Promoters	NPS®	
16	13	25	17%	

11 Rate the importance of each evaluation statement from Section 5: Comments. Below each statement is a text box to make a comment on the statement or suggest an alternative.



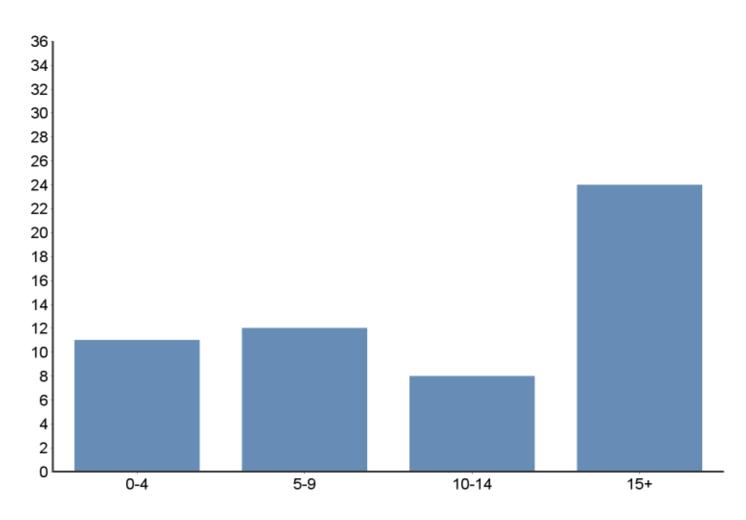
#	Question	Very Important	Moderately Important	Slightly important	Low importance	Response	Average Value
1	5.1: What did you LIKE about this course, e.g., instructor's style fairness, workload, classroom atmosphere	33	16	2	3	54	2
2	5.2: What did you NOT like about this course, e.g., instructor's style fairness, workload, classroom atmosphere	29	18	3	4	54	2
3	5.3: How could the course itself be improved, e.g., textbook, outside readings, classroom resources?	35	13	3	3	54	2



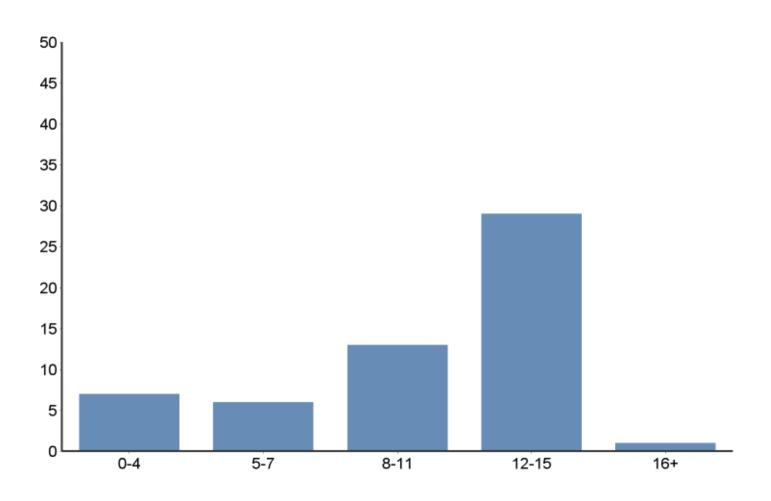
#	Answer	Bar	Response	%
1	Professor		10	18%
2	Associate Professor		13	23%
3	Assistant Professor		15	26%
4	Instructor		2	4%
5	Visiting Faculty		3	5%
6	Lecturer		2	4%
7	Senior Lecturer		0	0%
8	Adjunct		12	21%
9	Other		0	0%

Total 57	100%
----------	------





#	Answer	Bar	Response	%
1	0-4		11	20%
2	5-9		12	22%
3	10-14		8	15%
4	15+		24	44%
	Total		55	100%



#	Answer	Bar	Response	%
1	0-4		7	13%
2	5-7		6	11%
3	8-11		13	23%
4	12-15		29	52%
5	16+		1	2%
	Total		56	100%