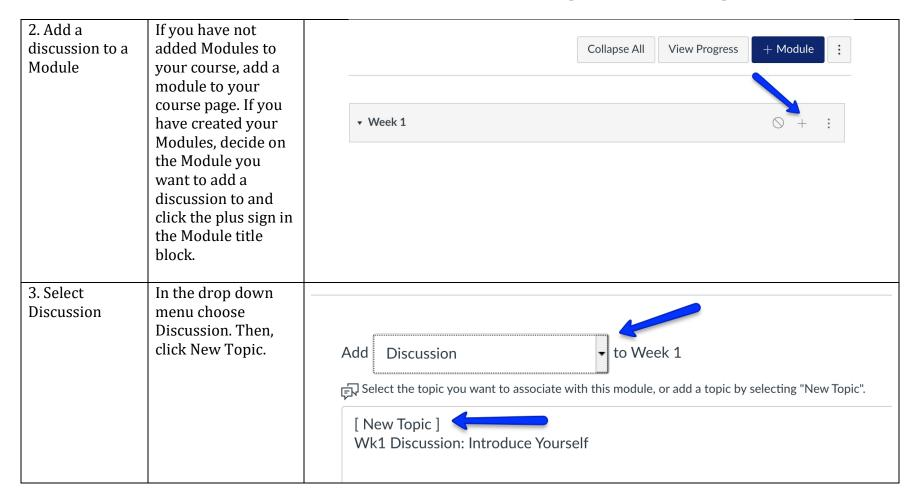


Canvas Tip Sheet: Discussions

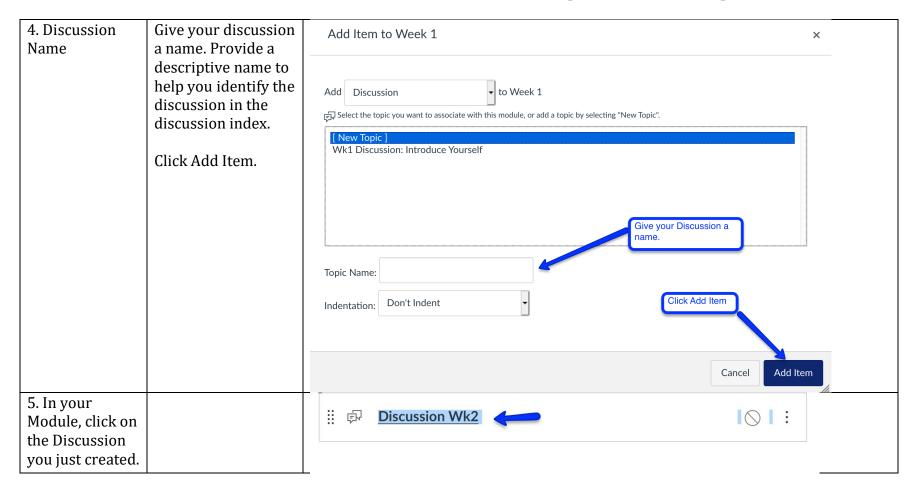
The Discussion tool in Canvas is accessible by clicking on the plus sign in the Module title block or in the course navigation. You can use discussions as an introduction tool, a question and answer tool, or to engage students each week in a weekly discussion,

Steps	Directions		Image
1. Course Navigation Menu	In course navigation, click on Discussions (the order of the course navigation menu varies based on how you set up your navigation in settings)	Conferences	Ø
		Assignments	Ø
		<u>Discussions</u>	Ø
		Outcomes	Ø
		Rubrics	Ø Ø
		<u>Quizzes</u> Settings	ye.
		<u> </u>	

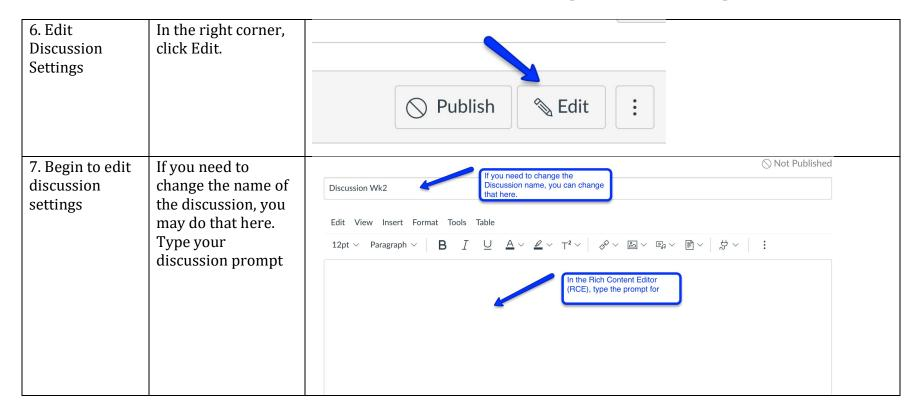














8. Options	Decide on the options you need for	Post to	
	this discussion.	All Sections x	
		Attachment Browse No file selected.	
		Options	
		☐ Allow threaded replies	
		 Users must post before seeing replies 	
		Enable podcast feed	
		□ Graded	
		☐ Allow liking	
		☐ Add to student to-do	



